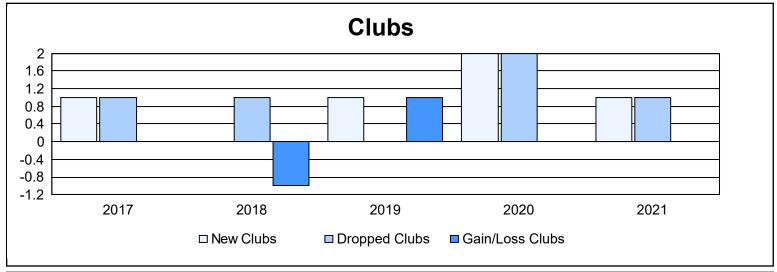
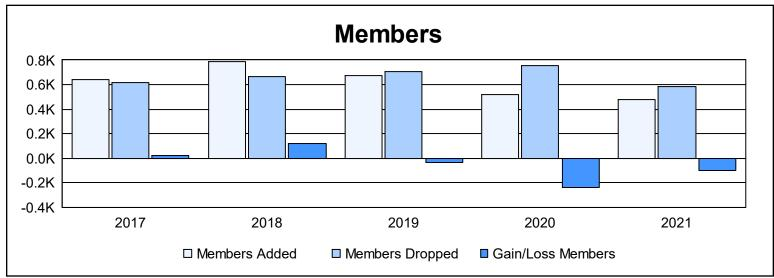
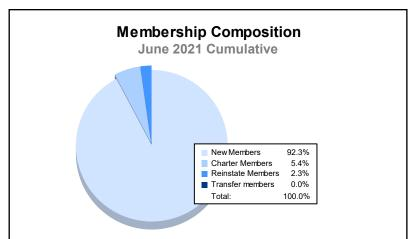
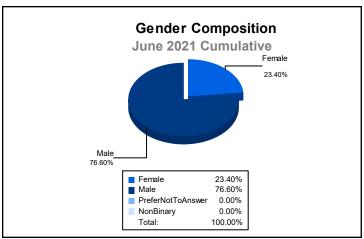
District 356 E As of June 2021 Cumulative

Year	New Clubs	Dropped Clubs	Gain/ Loss Clubs	New Members	Charter Members	Reinstate Members	Transfer Members	Total Member Added	Total Members Dropped	Gain/ Loss Members
2016-2017	1	1	0	587	30	22	2	641	620	21
2017-2018	0	1	-1	765	1	17	5	788	667	121
2018-2019	1	0	1	624	36	15	1	676	708	-32
2019-2020	2	2	0	440	59	18	0	517	752	-235
2020-2021	1	1	0	445	26	11	0	482	583	-101
Average	1	1	0	572	30	17	2	621	666	-45









MBR0065 Page 2 of 2 5/10/2022 2:54:57AM